for Altivar 61 and 71 variable speed drives



Altivar IMC integrated controller card

The Altivar IMC integrated controller card is a compact optimized solution specifically developed for machine manufacturers (OEMs) focusing on applications such as textiles, lifting, pumping or woodworking, etc. Its expansion capability is based on Schneider Electric's "Flexible Machine Control" concept. The Altivar IMC integrated controller card boosts the expansion capability of machines and allows us to meet the OEM market's requirements in terms of performance, simplicity of use and openness.

#### Performance

#### Reduce the time it takes to develop your machines

The use of a single SoMachine programming software environment offers a number of advantages:

- □ A single project file
- □ A single software program
- □ A single download for the whole application
- The ease of use of PLCopen function blocks significantly reduces the time needed to program motion control and independent axis control on machines.

#### A more powerful machine

The Altivar IMC integrated controller card has 8 tasks to suit different machine requirements (cyclic, event-triggered, free).

A task can be synchronized with the task of the drive in which it is embedded. This task manages the speed reference, the torque reference, the speed feedback, the torque feedback, the number of encoder pulses feedback in order to increase machine performance.

#### A more intelligent drive

- Performs more complex operations (2 MB memory)
- Reduces program loading time (Mini-B USB connectors)
- Communication with all the other system devices (built-in Ethernet and CANopen connection ports)

#### Transparency of your machines

Access to all the other devices in the system architecture via CANopen is totally transparent due to FDT/DTM technology.

#### Development and technology

The Altivar IMC integrated controller card has been developed with two criteria in mind: low cost and practicality.

- Low cost because the standard equipment for the Altivar IMC card comprises:
- □ Sixteen discrete I/O
- □ A built-in Ethernet port
- □ Two analog inputs
- Two analog outputs
- And a CANopen master
- Practicality because the Altivar IMC card is ideal for integration in Altivar 61 and 71 drives, and can therefore use:
- □ Their inputs/outputs
- □ Their communication cards
- □ Their parameters: speed, current, torque, etc.
- D Their remote graphic display terminal
- □ And also the inputs/outputs in their I/O expansion cards
- □ Plus the speed feedback counter in the encoder interface cards

# Software configuration

Configuration and programming of the Altivar IMC integrated controller card and equipment in Schneider Electric's "Flexible Machine Control" concept are both designed to cut costs and optimize your machine performance. The SoMachine V2.0 software offers six IEC 61131-3 programming languages:

- Instruction List (IL)
- Ladder (LD)
- Function Block Diagrams (FBD)
- Grafcet (SFC)
- Structured Text (ST)
- CFC: Continuous Function Chart

As well as PLCopen function blocks, for handling motion control and axis control on your machines.

#### Integration in the Schneider Electric product offer

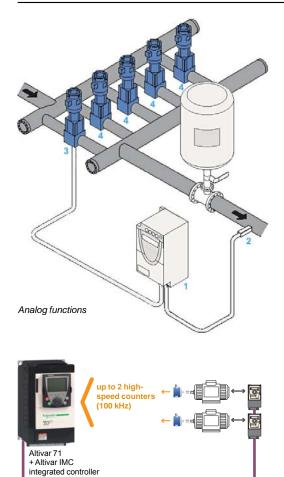
Combined with other dedicated OEM products in the Schneider Electric offer, such as Altivar variable speed drives, Lexium servo drives, Magelis HMI terminals, TeSys motor starters and contactors, the Altivar IMC integrated controller card can be integrated transparently in a number of architectures.



SoMachine V2.0 software platform



for Altivar 61 and 71 variable speed drives



#### High-speed counter function (one-phase or two-phase)


CANopen (1 Mbps)



Machine with CANopen architecture:

- Lifting motion: Altivar 71

Translatory motion: Altivar 312
Carriage motion: Altivar 312



Menu 1.14

card

# Functions

# Analog functions

For machines that require functions to process data issued by analog sensors/ actuators (voltage or current), temperature sensors, pressure or PID control sensors, the Altivar IMC card has, as standard, 2 analog inputs (voltage or current) with 10-bit resolution and 2 analog outputs (current) with 10-bit resolution.

- 1 Altivar IMC integrated controller card installed on Altivar 71
- 2 Pressure sensor
- 3 Variable speed pump
- 4 Fixed speed pumps

#### HSC high-speed counting and/or incremental encoder function

In order to meet requirements for machine productivity, the Modicon M258 logic controller has 2 embedded high-speed counters with a counting frequency of 100 kHz for each channel as well as 4 reflex outputs. The availability of these embedded counters and also the presence of the master CANopen link makes it quick and easy to create low-cost, high-performance multi-axis functions that suit the machines limitations.

With the availability of "PLCopen" function blocks specific to the motion control functions in the SoMachine V2.0 software, application development is sure to be quick and reliable.

In addition, these high-speed counting inputs can be used as an incremental encoder (A/B) with a frequency of 100 kHz in order to adapt to the machine's specific requirements.

#### **Position control function**

Several options are offered in terms of position control:

- Either creating a sequence in Lexium 32 servo drives, with communication with the Altivar IMC integrated controller card achieved by the use of discrete I/O
- Or creating an application in the Altivar IMC card and controlling the Lexium 32A/32M servo drives and/or SD3•• stepper motor drives via the master CANopen integrated link.

#### **Communication function**

#### Ethernet

The Altivar IMC integrated controller card has a built-in RJ45 Ethernet port (10/100 Mbps, MDI/MDIX) with Ethernet TCP Modbus, SoMachine on Ethernet, UDP, TCP and SNMP protocols.

In addition, the Altivar IMC card has an embedded Web Server and FTP Server. As well as the default address based on the MAC address, it is possible to assign a controller IP address via a DHCP server or via a BOOTP server.

#### CANopen

The Altivar IMC integrated controller card has an embedded CANopen master which can be used to control devices on a communication bus with ease.

The link can be configured between 20 kbps and 1 Mbps and supports up to 16 slaves.

Architectures based on CANopen can be used to distribute I/O modules as close to the sensors and actuators as possible, thus reducing wiring costs and times, and to communicate with different devices such as variable speed drives, servo drives, etc. The CANopen configurator is integrated in the SoMachine V2.0 software and can also be used to import standard description files in EDS format.

# Customization function on the graphic display terminal

# Menu 1.14

The remote graphic display terminal on Altivar 61 and 71 drives includes a menu dedicated to the Altivar IMC integrated controller card.

The user is offered a graphic display of 8 lines of 24 characters.

This menu can be customized simply and directly using the SoMachine V2.0 software. The user can define the language, name, unit, decimal point, and the type of parameter he wishes to customize for his own application. The user can also define alarms and error messages for his application.

## **Clock function**

A time and date-stamping function combined with a clock backed up by a lithium battery makes it possible to keep a log of events that have occurred. When the Altivar IMC integrated controller card is installed in the drive, drive faults are automatically time and date-stamped without the need for any special programming.

# Altivar IMC integrated controller card for Altivar 61 and 71 variable speed drives

## Communication

The Altivar IMC integrated controller card has the following built-in communication ports:

Communication ports	Use
1 x RJ45 (MDI/MDIX port)	<ul> <li>FTP server</li> <li>Web server</li> <li>Modbus TCP server</li> <li>Modbus TCP client</li> <li>Manager SoMachine V2.0</li> <li>SNMP</li> <li>Modbus device</li> </ul>
1 x mini-USB	Programming port (480 Mbps)
1 x 9-way male SUB-D	Master CANopen connection

#### **Embedded Ethernet**

The Altivar IMC integrated controller card has an embedded Ethernet link via a direct connection to its RJ45 port.

- Speed: "10 BaseT" and "100 BaseTX" with auto-negotiation
- RJ45 port (MDI/MDIX): automatic adaptation to a straight or crossed cable

Protocols	Number of connections
Modbus server	8
Modbus device	2
FTP server	4
Web server	10



#### Description

The Altivar IMC integrated controller card comprises:

- Three spring connectors for:
- 10 digital inputs П
- 6 digital outputs
- 2 analog inputs
- 2 analog outputs
- □ 2 commons
- A connector with removable screw terminals, 3 contacts at intervals of 3.81 for the 2 24 V .... power supply
- 3 A mini USB-B connector for programming using SoMachine software
- 4 A 9-way SUB-D connector for connection to the CANopen machine bus
- An RJ45 connector for connection of the SoMachine software workshop and/or 5 connection to an Ethernet Modbus TCP network Five LEDs: 6
- □ 1 green/yellow ETH LED for Ethernet activity
- 1 green/red NS (Network status) LED
- 1 green/red MS (Module status) LED
- □ 1 green/red CAN (CANopen activity) LED
- 1 green/red LED programmable by the user
- 7 Four configuration selector switches

References				
Designation	Used for	Voltage	Reference	Weight kg
Altivar IMC integrated controller card	Altivar 61 and 71 variable speed drive	24 V <del></del> s	VW3 A3521S0	0.185

Applications

# Altivar IMC integrated controller card

for Altivar 61 and 71 variable speed drives Altivar IMC integrated controller card, digital I/O cards and communication cards

User memory	RAM
	Flash
Data storage me	emory FRAM (Ferroelectric RAI
Typical time (for	1000 Boolean instructions)
User program s	ize
Power supply	
Inputs	Digital

M)

	Analog
Outputs	Digital
	Analog
Built-in	RJ45 port
communication ports	SUB-D connector (male 9-way)
ports	USB-B mini-port

#### **Real-time clock**

Altivar IMC integrated controller card

Installation	Altivar IMC card (1)
	and
	digital I/O card (2)
	or
	communication card (2)
	on
	Altivar 71 or 61 variable speed drive (3)

Note: A single digital I/O card or communication card can be mounted simultaneously with the Altivar IMC card on an Altivar 71 or 61 variable speed drive

#### Resources on I/O cards or communication cards



Car	α	τy	pe

Resources av	ailable on drives
Power supply	,
Integrated inputs	Digital Digital or PTC Safety Analog Differential analog
Integrated outputs	Analog Relay
Drive type	

Industrial machines: handling, textiles, winder/unwinder, pumping (booster stati irrigation, etc.)	ons,
2 MB	
2 MB	
64 Kb	
942 µs	
1 MB	
24 V	
10 x 24 V inputs, 4 of which can be used for 2 high-speed counter inputs (100 kHz) o incremental encoders (A/B) (100 kHz)	r 2
2 x 020 mA inputs	
6 transistor outputs (2 A) - source	
2 x 020 mA outputs	
Ethernet Modbus TCP, Web/FTP Server	
Master CANopen bus (16 slaves)	
SoMachine V2.0 software programming	
Integrated	
VW3 A3521S0	

< **or** >

Depending on model of communication

card installed, access to:

□ Ethernet Modbus TCP

□ METASYS N2 (ATV 61) APOGEE FLN (ATV 61)
 BACnet (ATV 61)
 EtherNet IP

□ Lonworks (ATV 61)

□ Modbus Plus

Uni-Telway

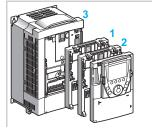
□ InterBus-S

□ Fipio

CC-Link

VW3 A33.

Profibus DP □ DeviceNet



#### Depending on model of I/O card installed addition of:

- □ 4 x 24 V === digital inputs
- □ 2 x 0.2 A digital transistor outputs (Sink/
- Source) □ 1 frequency control input, range 0...
- 30 kHz
- 1 analog input configurable as a voltage/current input
- □ 1 differential current input
- □ 2 analog outputs configurable as voltage/current outputs
- $\hfill\square$  1 relay output with NO/NC contact, 30 V \_\_\_\_/250 V  $\sim$
- □ 1 input for up to 6 PTC probes

# VW3 A32••

# Integrated I/O

Internal or external

### 5 x 24 V .... inputs

5 X 24 V Inputs
1 input configurable as a 24 V $\dots$ digital input or as an input for up to 6 PTC probes
1 input for the "Power removal" safety function and/or for thermal protection of the ATEX motor for applications in explosive atmospheres
1 input configurable as a voltage/current input (0-10 V, X-Y mA from 020 mA)
1 ± 10 V input
1 analog output configurable as a voltage/current output or as a digital output
1 x 5 A relay output with NO/NC contact, 30 V ==/250 V $\sim$ or with NC contact, 30 V ==/250 V $\sim$
ATV 71•••, ATV 61•••

60206-EN.indd

Schneider Belectric

version: 2.0

for Altivar 61 and 71 variable speed drives Built-in CANopen bus port

# Presentation

Schneider Electric has selected the CANopen bus for its machines and installations because of its wealth of functions and its resulting benefits in the automation world. This decision was based on the general acceptance of CANopen by the automation engineer community due to its openness and universality, and the fact that CANopen products are increasingly used in control system architectures.

CANopen is an open communication bus supported by more than 400 companies worldwide, and promoted by CAN in Automation (CIA) http://www.can-cia.org/. CANopen conforms to standards EN 50325-4 and ISO 15745-2.

#### **CANopen brings transparency to Ethernet**

The CANopen bus is a multi-master bus ensuring reliable, deterministic access to real-time data in control system equipment. The CSMA/CA protocol is based on broadcast exchanges, sent cyclically or on an event, to ensure optimum use of the bandwidth. A message handling channel can also be used to define slave parameters.

The bus uses a double shielded twisted pair on which, with the Altivar IMC integrated controller card, a maximum of 16 slave devices are connected by daisy-chaining or by tap junctions. The variable data rate between 20 kbps and 1 Mbps depends on the length of the bus (between 20 m and 1000 m). Each end of the bus must be fitted with a line terminator.

The CANopen bus is a set of profiles on CAN systems, possessing the following characteristics:

- Open bus system
- Data exchanges in real time without overloading the protocol
- Modular design allowing modification of size
- Interconnection and interchangeability of devices
- Standardized network configuration
- Access to all device parameters
- Synchronization and circulation of data from cyclic and/or event-controlled processes (short system response time)

## **Connectable Schneider Electric devices**

The following Schneider Electric devices can be connected to the CANopen bus:

- Ø 58 mm OsiSense XCC multi-turn absolute encoders: XCC 3510P/ 3515C S84CB.
- TeSys U starter-controllers with communication module LUL C08.
- TeSys T motor management system with controller LTM ReeCee.
- Modicon OTB IP 20 distributed I/O with I/O expansion modules with interface module OTB 1C0 DM9LP
- IP 67 Modicon FTB monobloc I/O splitter boxes FTB 1CN .....
- Preventa configurable safety controllers XPS MC16ZC/MC32ZC.
- Altivar 312 variable speed drives for asynchronous motors (0.18...15 kW) ATV 312H ....
- Altivar 61 and Altivar 71 variable speed drives for asynchronous motors (0.75...630 kW) ATV 61Heeee/71Heeee.
- Altivar 32 variable speed drives for asynchronous motors (0.18...15 kW) ATV 32H ....
- Lexium 05/Lexium 32 servo drives (0.15...7 kW) for BSH/BSM servo motors LXM 05A•D••••/ LXM 32A•D•••
- Lexium integrated drives ILA1B, ILE1B and ILS1B.



TeSys U with communication module LUL C08



Altivar 312



Altivar 71



Altivar 32



LEX 32A

Lexium ILA1B



Altivar 61

# Altivar IMC integrated controller card for Altivar 61 and 71 variable speed drives

Built-in CANopen bus port

# Architecture



#### 1 Altivar IMC card

2 Altivar 71 variable speed drive

#### Altivar IMC integrated controller card CANopen port

The Altivar IMC integrated controller card has a built-in 9-way male SUB-D CANopen port and acts as the CANopen master.

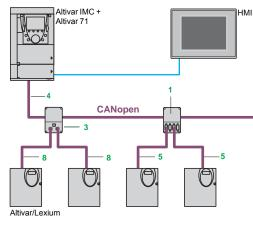
The bus consists of a master station, the Altivar IMC card, and slave stations. The master is in charge of configuration, exchanges and diagnostics to the slaves. The CANopen bus is used to manage a variety of slaves such as:

- Discrete slaves
- Analog slaves
- Variable speed drives
- Motor starters
- Etc.

CANopen	port						
Standards		DS 301 V	DS 301 V4.02, DR 303-1				
Class		Conformity class M20, limited to 16 slaves					
Data rate	Max. length (m)	20	100	250	500	1000	2500
	Data rate (kbps)	1000	500	250	125	50	20
Number of slaves		16 max. with max. limit of: 64 TDPOs and 64 RPDOs					
Connection		On 9-way	On 9-way male SUB-D port				

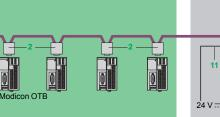
for Altivar ATV 61 and 71 variable speed drives Built-in CANopen bus port

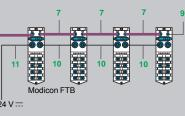
## **CANopen architecture**



Example of connection of the "Distributed CANopen Optimized" architecture dedicated to machines and modular installations.

For other CANopen architectures, please refer to the "Industrial communication networks in machines and installations" catalogue.





### References







VW3 CAN TAP2



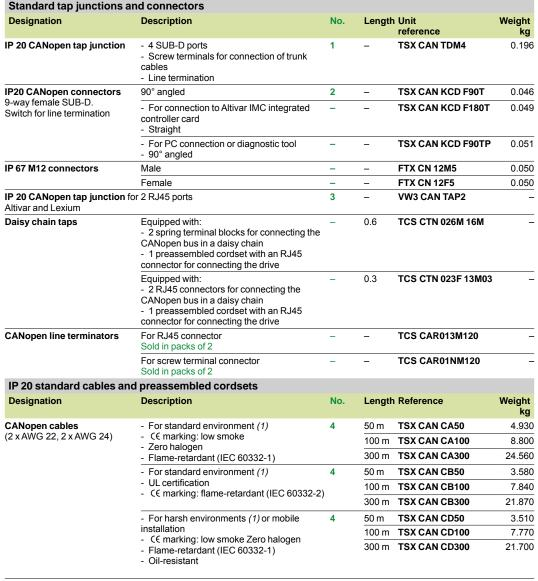
TSX CAN KCD F90T



TSX CAN KCD F90TP



TSX CAN KCD F180T



TCS CAR013M120

(1) Standard environment: No particular environmental constraints, operating temperature between + 5°C and + 60°C, and in fixed installations.

Harsh environment: Resistance to hydrocarbons, industrial oils, detergents, solder splashes, relative humidity up to 100%, saline atmosphere, significant temperature variations, operating temperature between - 10°C and + 70°C, or in mobile installations.

# Altivar IMC integrated controller card for Altivar 61 and 71 variable speed drives

Built-in CANopen bus port

References (continu	and preassembled cordsets (continued)				
Designation	Description	No.	Length	Reference	Wei
CANopen preassembled	- For standard environment (1)	-	0.3 m	TSX CAN CADD03	0.
cordsets	<ul> <li>CE marking: low smoke</li> <li>Zero halogen</li> </ul>		1 m	TSX CAN CADD1	0.
One 9-way female SUB-D connector at each end	- Flame-retardant (IEC 60332-1)		3 m	TSX CAN CADD3	0.
			5 m	TSX CAN CADD5	0.
	- For standard environment (1)	-	0.3 m	TSX CAN CBDD03	0.
	- UL certification		1 m	TSX CAN CBDD1	0.
	- CE marking: flame-retardant (IEC 60332-2)		3 m	TSX CAN CBDD3	0.
			5 m	TSX CAN CBDD5	0.
CANopen preassembled	Preassembled cordsets with:	5	0.5 m	TCS CCN 4F3 M05T	
cordsets	- One 9-way female SUB-D connector		1 m	TCS CCN 4F3 M1T	
	- and 1 RJ45 connector		3 m	TCS CCN 4F3 M3T	
	Preassembled cordsets with:	5	1 m	VW3 M38 05 R010	
	<ul> <li>One 9-way female SUB-D connector</li> </ul>	Ŭ	3 m	VW3 M38 05 R030	
	- and one RJ45 connector with built-in line termination		5111	V W 3 W 30 U 3 K 0 3 U	
	Preassembled cordsets with two 9-way SUB-D connectors (one female and one male)		0.5 m	TLA CD CBA 005	
			1.5 m	TLA CD CBA 015	
			3 m	TLA CD CBA 030	
			5 m	TLA CD CBA 050	
IP 67 standard preass	embled cordsets				
CANopen preassembled		7	0.3 m	FTX CN 3203	
cordsets			0.6 m	FTX CN 3206	(
			1 m	FTX CN 3210	0
			2 m	FTX CN 3220	0.
			3 m	FTX CN 3230	0.
			5 m	FTX CN 3250	0.
IP 20 connection acce	ssories				
CANopen connector for Altivar 71 (2)	<ul> <li>9-way female SUB-D</li> <li>Switch for line termination</li> <li>Cables exit at 180°</li> </ul>	-	-	VW3 CAN KCDF 180T	
Adaptor for Altivar 71 driv	e CANopen adaptor SUB-D to RJ45	-	-	VW3 CAN A71	
CANopen preassembled	One RJ45 connector at each end	8	0.3 m	VW3 CAN CARR03	
cordsets			1 m	VW3 CAN CARR1	
IP 67 connection acce	ssories for Modicon FTB/FTM monobloo	and r	nodular s	plitter boxes	
Designation	Composition	No.	Length	Reference	Weig
IP 67 line terminator	Equipped with one M12 connector (for end of bus)	9	-	FTX CNTL12	0
24 V — power supply	Equipped with two 5-way 7/8 connectors	10	0.6 m	FTX DP2206	0.
connection cables			1 m	FTX DP2210	0.
			2 m	FTX DP2220	0.
			5 m	FTX DP2250	0
	Equipped with one 5-way 7/8 connector at one end and flying leads at the other end	11	1.5 m	FTX DP2115	0
			3 m	FTX DP2130	0
			5 m	FTX DP2150	0
T-connector	Equipped with two 5-way 7/8 connectors	_	_	FTX CNCT1	0

(1) Standard environment: No particular environmental constraints, operating temperature between + 5°C and + 60°C, and in fixed installations.

Harsh environment: Resistance to hydrocarbons, industrial oils, detergents, solder splashes, relative humidity up to 100%, saline atmosphere, significant temperature variations, operating temperature between - 10°C and + 70°C, or in mobile installations.

(2) For ATV 71HeeeM3, ATV 71HD11M3X, ATV 71HD15M3X, ATV 71H075N4... HD18N4 drives, this connector can be replaced by the TSX CAN KCDF 180T connector.





FTX DP2100